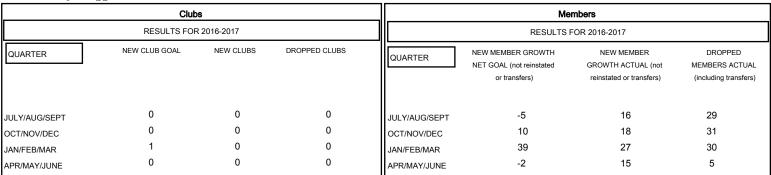


MONTHLY MEMBERSHIP PROGRESS REPORT

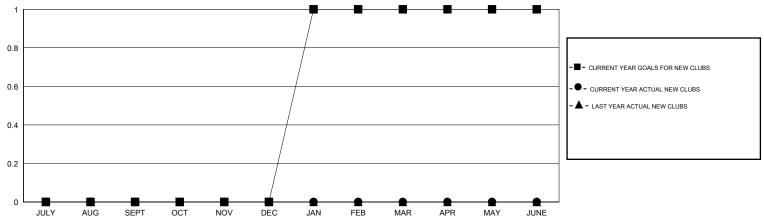
District 14 L

Results as of: 4/30/2017

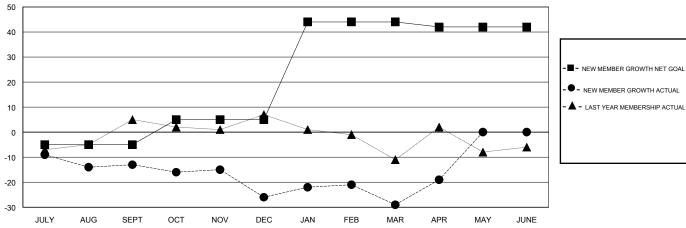
MT: Cindy Gregg LOCATION PENNSYLVANIA GMT CA







GOALS AND ACTUAL MEMBERS CUMULATIVE



GENDER DISTRIBUTION		
MALE	836 (77.34%)	
FEMALE	245 (22.66%)	
TOTAL FAMILY UNIT MEMBERS		232
FAMILY MEMBERS PAYING HALF		120

DUES

DROPPED CLUBS: 0	
DROPPED MEMBERS	
DECEASED	25
CLUB CANCELLED	0
OTHER	70
TOTAL	95

MBR0181

CLICK HERE FOR CUMULATIVE
MEMBERSHIP DATA

23 CLUBS OF 41 ADDED 1 OR MORE

NEW MEMBERS